

**IN-SERVICE TRAINING** 


## Mobility Aid Placement

## Mobility Aid Placement

- Determine appropriate device for resident
  - Wheelchairs
  - Walkers
  - Other devices (canes, etc.)
- Remove extra or unused devices
- Assess whether resident can self-transfer



# Wheelchairs










## PROPER - Bedside






- Aligned with bed
- Locked




### PROPER - Chair




- Locked
- Close proximity
- On resident's stronger side for transfer



# Walkers










## **PROPER**



- At bed exit
- Slight angle



## PROPER







## Discuss Mobility Aid Placement

- Conduct frequent team in-servicing
- Update care plan regularly

Ensure all team members know how to set the resident up for success before leaving them unattended.





www.safely-you.com